LanguageCert SELT

Your SELT Exam Guide



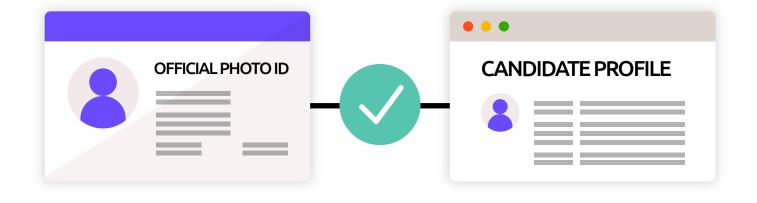
Arrive at the Test Centre at least 30 minutes before the exam begins.



ONLY candidates can attend the Test Centre. NO family or friends are allowed in.

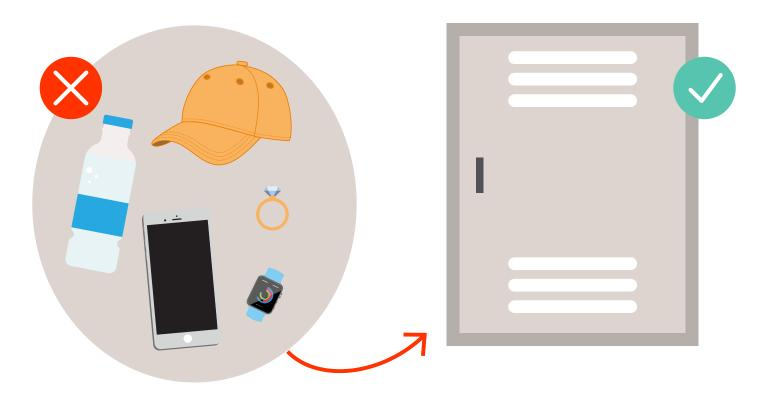


You **MUST bring the same official photo ID** you used
to book your exam, and
your timetable.



All details (names, date of birth, ID number, nationality) on your photo ID **MUST match your Candidate Profile Details** as used to book your exam.

SELT Test Centre Exams




NO personal belongings

permitted in the exam room. Lockers are provided.




Before you enter the exam room:

- You will go through some security checks. You will be asked to roll up your sleeves and trouser legs; your eyeglasses and ears will be checked; your pockets will be checked.
- You will have your **photo taken**
- You will be given some **note paper**



Your exam will start at the time mentioned on your confirmation email.
You will be asked to wait at your computer until the start time.



Exam instructions will be provided at the Test Centre on the day.




The Speaking & Listening exam is a short conversation (8-13 minutes) with an **examiner online**.



The Listening, Reading, Writing & Speaking exam has 2 parts:

- Written (Listening, Reading, Writing) it is taken
 on a computer and lasts 2 to 3 hours
- Spoken it is a short conversation with an examiner online and lasts 12 to 17 minutes.



- For the Speaking & Listening exam, results will be sent to you by email 3 working days after the exam
- For the Listening, Reading, Writing & Speaking exam, results will be sent to you by email 5 working days after the exam
- Your exam results will also be uploaded to your LanguageCert Account.